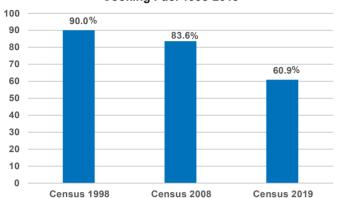


Cooking Fuel

60.9% of households used firewood as main source of cooking, 31.0% in urban areas and 78.8% in rural areas.

Cooking Fuel 1998-2019





Infant Mortality

The infant mortality rate is 18 per 1,000 live births, 16 in urban areas and 19 in rural areas.



Maternal Mortality

The maternal mortality ratio is 141 per 100.000



Life Expectancy

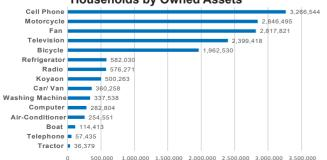
The life expectancy is 76 years, 74 years for males and 77 years for females.



Disability

The rate of people with disability (some difficulty) aged 5 years and over is 4.9%, 4.2% in urban areas and 5.5% in rural areas.

Households by Owned Assets





Housing Ownership

90.7% of households owned their house, 81.9% in urban areas and 96.0% in rural areas.



Source of Light

84.0% of households are using electricity as main source of light, 96.9% in urban areas and 76.4% in rural areas.



Drinking Water

73.0% of households have access to clean drinking water. 83.7% in urban areas and 66.0% in rural areas.



Toilet Facility

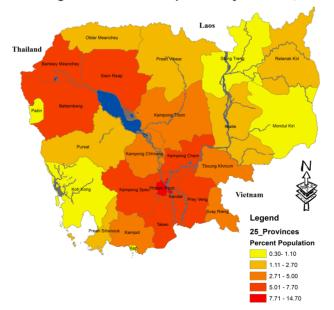
82.8% of households have toilet facilities, 90.4% in urban areas and 78.3% in rural areas.



Access to Internet

45.4% of households are using the internet at home, 56.4% in urban areas and 38.8% in rural areas.

Percentage Distribution of Population by Province, 2019





NATIONAL INSTITUTE OF STATISTICS (NIS)

Final Census results can be download by QR code or at www.nis.gov.kh Contact details: Data Users Service Center Tel: (855) 12 973 598, (855) 92 692 547

Mational Institute of Statistics



General Population Census of the Kingdom of Cambodia 2019

October 2020



FIGURES AT A GLANCE

Population (March 2019)

Total 15,552,211

Male 7,571,837 (48.7%) 7,980,374 (51.3%) Female

95 males per 100 females Sex ratio

6,135,194 (39.4%) Urban 9,417,017 (60.6%) Rural

Population Density 87 persons per Km²

National Institute of Statistics Ministry of Planning







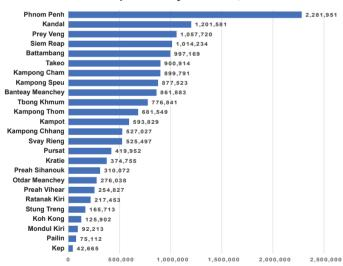




Population change 2019 15.6 million 2008 13.4 million 1998 11.4 million

General Population Census of Cambodia (1998-2019)

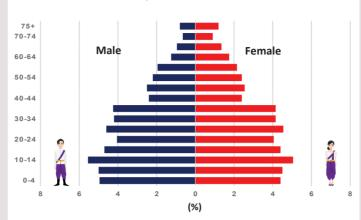
Total Population by Province, 2019



Population Composition by Sex, 2019

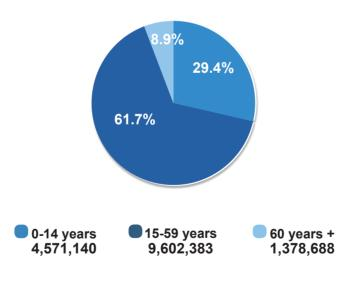
51.3%

Population Pyramid of Cambodia, 2019



The population pyramid graphically displays a population's age and sex composition. Horizontal bars present the percentage of males and females in each age group.

Distribution of Population by Broad Age Group





Dependency Ratio

The total dependency ratio is 62.0%, 51.2% in urban areas and 69.9% in rural areas.



Aging Index

The aging index is 30 persons aged 60 years and over per 100 persons younger than 14 years old.





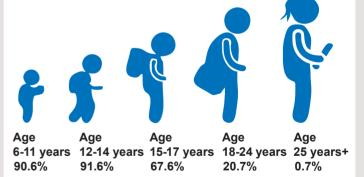
Literacy

The literacy rate of persons aged 7 years and over is 88.5%, 91.1% for males and 86.2% for females.



Population Currently Attending School 2019

More than 90% of the population in age groups 6-11 years and 12-14 years are currently attending school. However, the corresponding rate is lower in the older age groups.





Labour Force Participation Rate

81.7% of the population aged 15-59 years are in the labour force, 85.8% for males and 77.9% for females.



Unemployment Rate

1.2% of the population aged 15-59 years are unemployed, 1.1% for males and 1.3% for females.